

# **OFNPM Balanced (Income)**

# As of 31/03/2025 | FACTSHEET

## Income Investment Philosophy

The Income Models have an objective of providing a high and growing level of income. At One Four Nine Portfolio Management (OFNPM) we fundamentally believe that investors are loss averse, not risk averse. Our investment philosophy is built around 3 principles

### 1. Preserve Capital

We wish to avoid the permanent loss of capital

2. Grow Wealth We measure our success by growing capital faster than the rate of inflation

3. Manage Risk We build efficient portfolios. For a given level of risk we seek to maximise return

Each managed portfolio aims to achieve it's objectives through investment in a global multi-asset portfolio consisting of equities, bond, commercial property and other asset classes. Exposure is primarily gained through collective investment schemes (unit trusts, OEEICS, investment trusts, ETFs).

#### Portfolio Manager

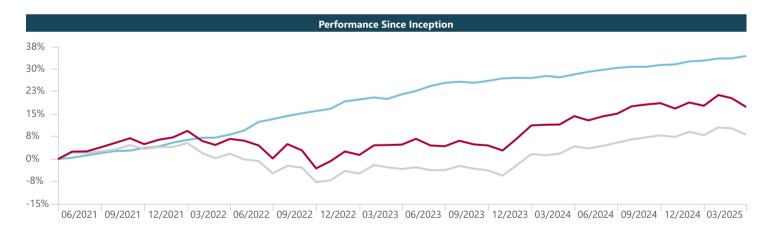
Dr Bevan Blair, the Chief Investment Officer of OFNPM, has over 20 years' experience of building multi-asset portfolios, both in the institutional asset management and wealth management sectors. He has previously worked for WestLB Asset Management, Ingenious Asset Management and Tilney. He has a PhD in Accounting and Finance from Lancaster University, and an MSc in Statistics and Operations Research from Victoria University of Wellington, New Zealand. He has an Erdos number of 6.

Key Information	defaqto
Launch Date: 31 March 2021   Benchmark: UK CPI Plus 2%   Base Currency: Sterling   Yield: 3.88%	*****
One Four Nine Fee: 0.20%   Underlying Fund Fees: 0.51%   Transaction Fees: 0.06%   Total Charges: 0.77%	DFM MPS on Platform 2025
	EXPERT RATED

#### Balanced Risk Profile and Objective

The Balanced Portfolio aims to deliver a return of UK CPI plus 2% over rolling 5 years.

The Balanced Portfolio is appropriate for an investor who is comfortable with moderate volatility of returns and having up to around 60% of their portfolio in equities. You are comfortable that in 1 year out of 20 your portfolio could fall by more than 15% in any one year. Volatility is typically between 7% and 12% and investors should have a minimum time horizon of 5 years.



OFNPM Balanced (Income)

— IA Mixed Investment 20-60% Shares

The historic information is not representative of individual client account performance and is provided for illustrative purposes only. Performance is calculated assuming all income is reinvested and is net of underlying charges and One Four Nine's investment management charge, but gross of platform charges and any ongoing advice fees. Deduction of these will have the result of reducing the illustrated performance. Please refer to your Adviser for details.

Trailing Returns						Annualised Returns						
	1 Month	3 Months	1 Year	3 Years			Inception	Volatility	Sharpe			
OFNPM Balanced (Income)	-2.46%	-0.36%	2.66%	9.97%	OFNPM B	alanced (Income)	_	_				
IA Mixed Investment 20-60% Shares	-1.89%	0.18%	3.77%	6.28%	IA Mixed	Investment 20-60% Shares	3.78%	6.71%	0.17			
CPI + 2%	0.60%	1.14%	4.79%	24.23%	CPI + 2%		7.13%	1.88%	1.96			
Rolling 1 Year Returns												
		03/20	25	03	3/2024	03/2023	03/2022		03/2021			
OFNPM Balanced (Income)	2.66%		9.06%		-1.78%	6.73%		_				
IA Mixed Investment 20-60% Shares		3.77	7%		7.80%	-5.00%	1.79%		20.05%			
CPI + 2%		4.79	9%		5.45%	12.42%	8.18%		_			
				_								

**OFNPM Balanced (Income)** 



# **OFNPM Balanced (Income)**

As of 31/03/2025 | FACTSHEET

%

33

9.8 22.2

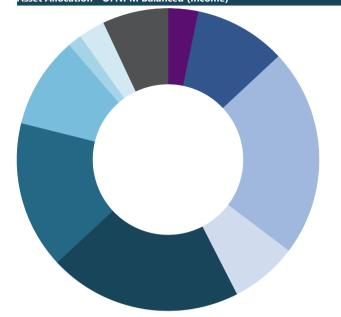
7.2

20.6

15.8

9.8

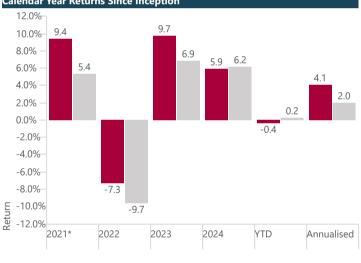
1.5



				2							
	Global Eme	erging	g Equity								2.8
•	Real Assets	5									7.0
	Total										100.0
	Calendar \	Year I	Returns	Since Inc	eptio	n					
0	12.0%				9.7						
6	10.0%	9.4	1		9.7						
5	8.0% —					6.9	5.0	6.2			
	6.0% —		5.4				5.9	0.2		4.4	
8	4.0% —									4.1	
8	2.0% —										2.0
3	0.0%								 0.2		

#### Top Holdings - OFNPM Balanced (Income)

	Weighting %
IFSL Evenlode Global Income C GBP Inc	10.95
City of London Ord	10.88
IFSL Evenlode Income C Inc	9.78
Aegon High Yield Bond GBP B Inc	7.43
Fidelity Index US P Acc	7.06
Royal London Inv Grade SD Credit Z Inc	6.17
Liontrust Sust Fut Corp Bd 2 Grs Inc	6.05
TwentyFour Corporate Bond GBP Inc	6.03
M&G Corporate Bond GBP I Inc	6.03
Fundsmith Equity I Inc	5.52



75.90 OFNPM Balanced (Income)

■IA Mixed Investment 20-60% Shares

\*In the above chart, the data for 2021 is from launch of the model on 31 March 2021 until 31 December 2021

One Four Nine portfolios are managed on a discretionary basis therefore the investment manager may make changes to the investments held without notice. Investors are agreeing to the investment model as recommended by an Adviser and may not be investing into the specific assets included in this factsheet. The factsheet will be updated and made available as soon as is practicable following a change made by the investment manager. Past performance is not a guide to future performance. The value of investments and the income from them may go down as well as up, so you may not get back the amount you invest. The return may increase or decrease as a result of currency fluctuations.

Cash

UK Gilts

High Yield Bonds

Europe ex UK Equity

Asia Pacific ex Japan Equity

UK Equity

US Equity

1

Portfolic

Investment Grade Corporate Bonds

One Four Nine Models are benchmarked against UK CPI and any other benchmark has been displayed for comparative purposes only and is not a benchmark for the Models. Performance figures are net of underlying fund fees and include One Four Nine Portolio Management's Fee of 0.20%. All model portfolio performance data is sourced from One Four Nine Portfolio Management. All other data is from Bloomberg and Morningstar Direct.

Consideration should be given to whether it is felt that the outcome of any risk assessment is accurate and advice should be sought for factors such as investment objectives, the investment term, attitude to risk, capacity for investment loss and the elvel of inflation. This illustrative document is intended for investors where advice has been given by Advisers. Models are prepared in accordance with the stated objective and not client circumstances. Information from given sources is taken to be reliable and accurate, which One Four Nine Portfolio Management Limited cannot warrant for accuracy or completeness.

This document does not constitute personal advice. If you are in doubt as to the suitability of an investment please contact your Adviser.

One Four Nine Group Limited is Registered in England No: 11866793. One Four Nine Portfolio Management Limited is registered in England No: 11871594 and is authorised and regulated by the Financial Conduct Authority (FCA) FRN: 931954. One Four Nine ® is a registered trademark.

### OFNPM Balanced (Income)