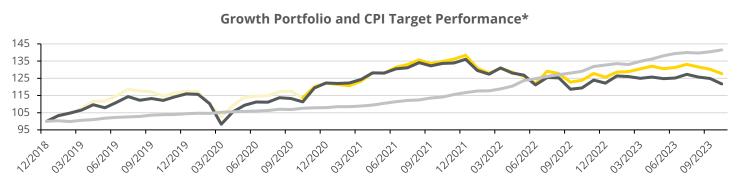


IA Mixed 40-85% Shares

UK CPI + 3%

OFNPM GROWTH (ACTIVE) MODEL October 2023 | FACTSHEET



Growth Pre-Launch Growth IA Mixed Investment 40-85% Shares CPI + 3% Performance is calculated assuming all income is reinvested and is net of underyling charges and One Four Nine's investment management charge, but gross of platform charges and any ongoing advice fees. Deduction of these will have the result of reducing the illustrated performance. Please refer to your Adviser for details.

Cumulative Returns to 31 October 2023*	1 Month	3 Months	1 Year	3 Years**		d Inception alised**	Volatility**	Sharpe Ratio**
Growth	-1.97%	-4.00%	3.13%	12.44%	5.	10%	9.46%	0.40
IA Mixed 40-85% Shares	-2.54%	-4.41%	1.95%	9.37%	4.	08%	10.19%	0.27
UK CPI + 3%	0.77%	1.12%	9.63%	31.52%	7.	31%	1.88%	
						_		
Discrete 1-year to*	Oct-23	Oct-22	Oct-21	Oct-20**	Oct-19			
Growth	3 1 3 %	-8 10%	18 63%	-0.81%	N/A	K	(ev Informa	tion

-0.71%

3.56%

N/A

N/A

20.04%

6.02%

Investment	Philosophy

-10.63%

13.15%

At One Four Nine Portfolio Management (OFNPM) we fundamentally believe that investors are loss averse, not risk averse. Our investment philosophy is built around 3 principles:

1. Preserve Capital We wish to avoid the permanent loss of capital

1.95%

9.63%

- 2. **Grow Wealth** We measure our success by growing capital faster than the rate of inflation
- Manage Risk 3. We build efficient portfolios. For a given level of risk we maximise return.

Each Model Portfolio aims to achieve its objectives through investment in a global multi-asset portfolio consisting of equities, bond, commercial property, and other asset classes. Exposure is primarily gained through collective investment schemes (unit trusts, OEICS, investment trusts, ETFs).

Portfolio Manager

Dr Bevan Blair, the Chief Investment Officer of OFNPM, has over 20 years' experience of building multi-asset portfolios, both in the institutional asset management and wealth management sectors. He has previously worked for WestLB Asset Management, Ingenious Asset Management and Tilney. He has a PhD in Accounting and Finance from Lancaster University, and an MSc in Statistics and Operations Research from Victoria University of Wellington, New Zealand. He has an Erdos number of 6.

key mormation

Launch Date: 31 October 2020

Simulated Inception: 31 December 2018

Benchmark: UK CPI Plus 3%

Base Currency: Sterling

Yield: 1.71%

One Four Nine Fee: 0.20%

Underlying Fund Fees: 0.66%

Transaction Fees: 0.12%

Total Charges: 0.98%

Risk Profile and Objective

The Growth Portfolio aims to deliver a return of UK CPI plus 3% over rolling 5 years.

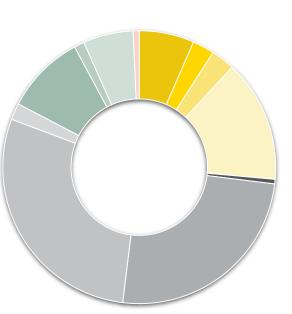
The Growth Portfolio is appropriate for an investor who is comfortable with significant volatility of returns and having up to around 80% of their portfolio in equities. You are comfortable that in 1 year out of 20 your portfolio could fall by more than 20% in any one year. Volatility is typically between 9% and 15% and investors should have a minimum time horizon of 5 years, ideally longer.

*This historic information is not representative of individual client account performance and is provided for illustrative purposes only.

**Past performance from 31/12/2018 to the launch date of this portfolio on 31/10/2020 is referenced against the actual performance of the constituent funds in the portfolio. Performance since the launch date represents the actual performance of the portfolio including any changes made during that time.

All data as of 31 October 2023 Source: One Four Nine Portfolio Management

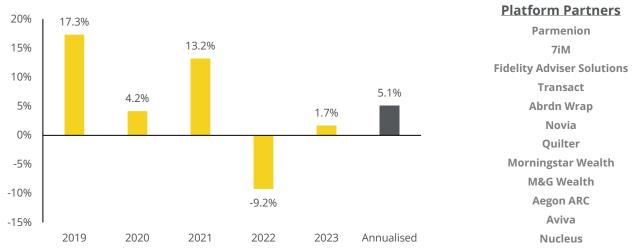




- Cash (6.51%)
- UK Gilts (2.59%)
- International Sovereign Bonds (2.82%)
- Investment Grade Corporate Bonds (14.50%)
- High Yield Bonds (0.54%)
- UK Equity (24.98%)
- US Equity (28.77%)
- Japan Equity (1.96%)
- Europe ex UK Equity (9.47%)
- Asia Pacific ex Japan Equity (1.20%)
- Global Emerging Equity (5.93%)
- Gold (0.72%)

Model Holdings						
Fund	Weight					
Lindsell Train UK Equity	8%					
Evenlode Income	8%					
Fundsmith	7%					
Brown Advisory Global Sustainable Leaders	7%					
Evenlode Global Income	7%					
Lindsell Train Global Equity	7%					
CCLA Better World Global Equity	7%					
Liontrust Special Situations	6%					
Troy Trojan	6%					
M&G Corporate Bond	4.75%					
Other Holdings	30.25%					
Cash	2%					
Total Holdings	19					

Growth Model: Calendar Year Returns*



*This historic information is not representative of individual client account performance and is provided for illustrative purposes only. Past performance from 31/12/2018 to the launch date of this portfolio on 31/10/2020 is referenced against the actual performance of the constituent funds in the portfolio. Performance since the launch date represents the actual performance of the portfolio including any changes made during that time.

One Four Nine portfolios are managed on a discretionary basis therefore the investment manager may make changes to the investments held without notice. Investors are agreeing to the investment model as recommended by an Adviser and may not be investing into the specific assets included in this factsheet. The factsheet will be updated and made available as soon as is practicable following a change made by the investment manager. Past performance is not a guide to future performance. The value of investments and the income from them may go down as well as up, so you may not get back the amount you invest. The return may increase or decrease as a result of currency fluctuations.

Consideration should be given to whether it is felt that the outcome of any risk assessment is accurate and advice should be sought for factors such as investment objectives, the investment term, attitude to risk, capacity for investment loss and the level of inflation. This illustrative document is intended for investors where advice has been given by Advisers. Models are prepared in accordance with the stated objective and not client circumstances. Information from given sources is taken to be reliable and accurate, which One Four Nine Portfolio Management Limited cannot warrant for accuracy or completeness.

One Four Nine Models are benchmarked against UK CPI and any other benchmark has been displayed for comparative purposes only and is not a benchmark for the Models. Performance figures are net of underlying fund fees and include One Four Nine Portfolio Management's Management Fee of 0.20%. All model portfolio performance data is sourced from One Four Nine Portfolio Management. All other data is from Bloomberg and Morningstar.

This document does not constitute personal advice. If you are in doubt as to the suitability of an investment please contact your Adviser.

One Four Nine Group Limited Registered in England No: 11866793. One Four Nine Portfolio Management Limited is registered in England No: 11871594 and is authorised and regulated by the Financial Conduct Authority (FCA) FRN: 931954. One Four Nine® is a registered trademark.